CS251 Fall 2023

(cs251.stanford.edu)



# **Decentralized Exchanges**

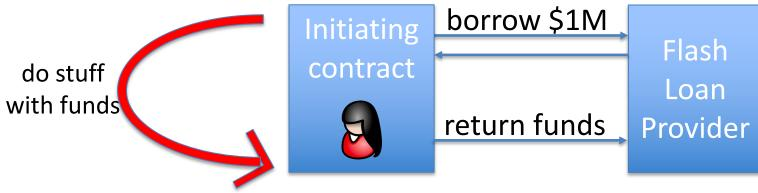
### Dan Boneh

# ... but first, flash loans

# What is a flash loan?

A flash loan is taken and repaid in a single transaction

 $\Rightarrow$  zero risk for lender  $\Rightarrow$  borrower needs no collateral



(Tx is valid only if funds are returned in same Tx)

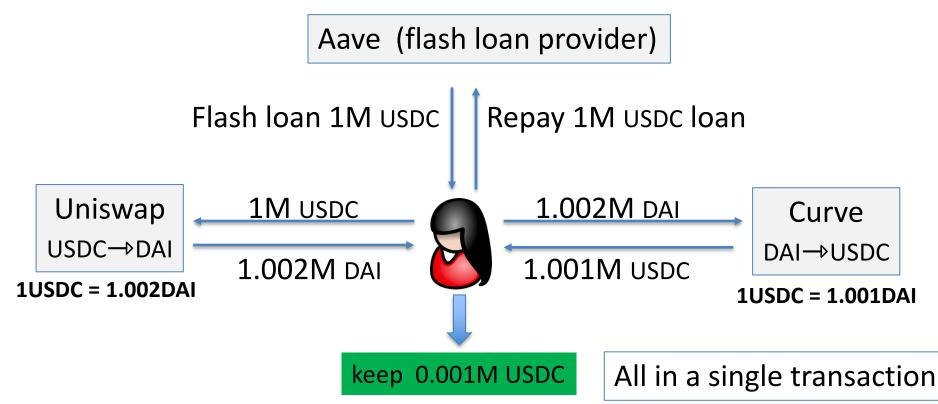
"Attacking the DeFi Ecosystem with Flash Loans for Fun and Profit"

### Use cases

- Risk free arbitrage
- Collateral swap
- DeFi attacks: price oracle manipulation
  - •
  - ullet
  - $\bullet$

# **Risk free arbitrage**

#### Alice finds a USDC/DAI price difference in two pools



# **Collateral swap**

start: Alice @Compound



end goal: Alice @Compound

-1000 DAI +1 cETH Take 1000 DAI flash loan Repay 1000 DAI debt (@Compund) Redeem 1 cETH (from Compound) Swap 1 cETH for 1500 cUSDC Deposit 1500 cUSDC as collateral Borrow 1000 DAI Repay 1000 DAI flash loan

> borrowed DAI using USDC as collateral

-1000 DAI

+1500 cUSDC

borrowed DAI using (a single Ethereum transaction) ETH as collateral

# **Aave v1 implementation**

function flashLoan(address \_receiver, uint256 \_amount) {

// transfer funds to the receiver
core.transferToUser(\_reserve, userPayable, \_amount);

// execute action of the receiver
receiver.executeOperation(\_reserve, \_amount, amountFee, \_params);

// abort if loan is not repaid

...

...

# Flash loans amounts on Aave (in 2021)

	Top 5 Days - Loan Amount
Date	FALSHLOAN_USD 🔻
May 22	624.5M
May 5	520.9M
May 21	515.0M
May 19	265.7M
Aug 3	163.7M

# **Decentralized Exchanges**



# What is an exchange?

Many types of ERC-20 tokens on Ethereum:

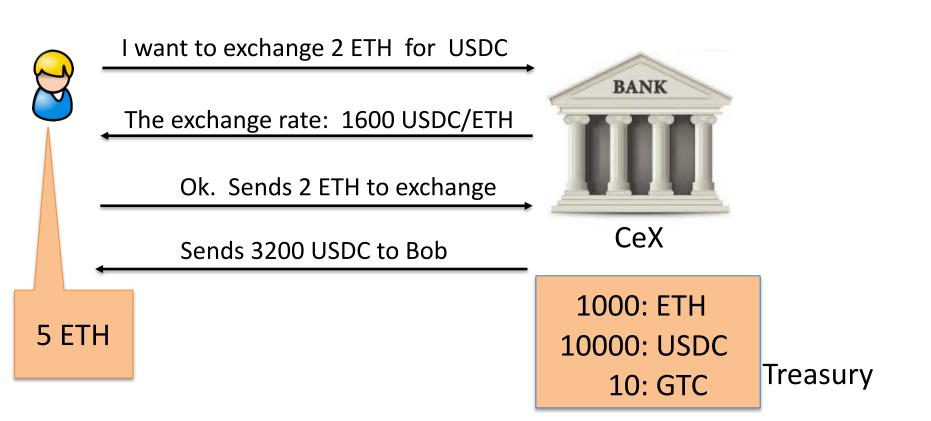
- WETH: ETH wrapped as an ERC-20, stETH: staked ETH
- USDC, USDT, DAI: USD stablecoins
- Governance tokens (e.g., GTC for Gitcoin),
- Gaming tokens

...

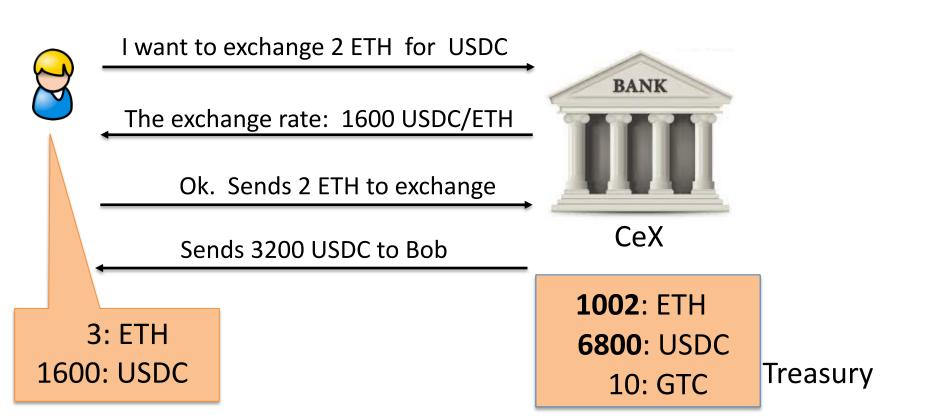
**An exchange**: used to convert one token to another (e.g., USDC → GTC)

- What is the exchange rate?
- How to connect sellers and buyers?

### First approach: a centralized exchange (CeX)



### First approach: a centralized exchange (CeX)



### First approach: a centralized exchange (CeX)



Many order types Example: Limit order: I am willing to buy 1 ETH for up to 1700 USDC [for the next 24 hours]



The exchange either "fills" the order, or not.

A list of such buy/sell orders is called an order book

### Some issues ...

How is exchange rate determined?

- By supply and demand at the exchange (not transparent)
- Competition with other exchanges (bad user experience)

**Security**: What if exch. takes Bob's 2 ETH, but never sends USDC?

**Censorship**: What if exchange refuses to do business with Bob?

# A more trusted solution: DeX

#### What is a DEX?

• a marketplace where transactions occur directly between participants, without a trusted intermediary

#### **Properties:**

- Programmable: can be used as a service by other contracts
- Transparent: code is available for everyone to see
- Permissionless: anyone can use
- Non-Custodial

# How to build a DeX?

First idea: on-chain order book

- Liquidity providers place buy/sell orders on chain
- Users fill them on chain

#### **Problem:** gas inefficient.

- Orders cost gas: when placed, when filled, when canceled.
- Matching buy orders to sell orders takes lots of gas (but see <u>here</u>)
- Feasible on chains with cheap gas

# How to build a DeX?

**Next idea**: <u>off-chain</u> order book

- Liquidity providers sign buy/sell orders off chain
  - Post orders on a centralized web site
- User signs an order it wants to fill and submits it on chain.
- Examples: 0x Protocol, OpenSea

**Problem:** order book is not accessible to contracts (dAPPs)

# How to build a DeX?

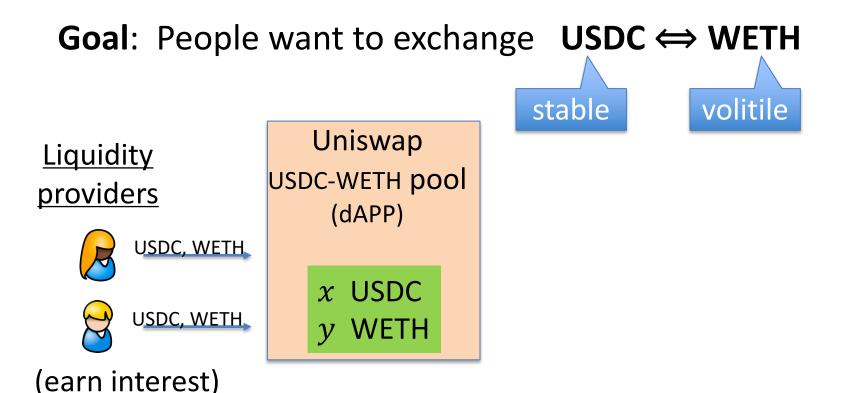
A very elegant idea: Automated Market Maker (AMM)

- Liquidity providers deposit assets into an on-chain pool
- Users trade with the on-chain pool
  - exchange rate is determined algorithmically
- Examples: Uniswap, Balancer, Bancor, ...

Benefits: Gas-efficient, accessible to contracts, easy to bootstrap

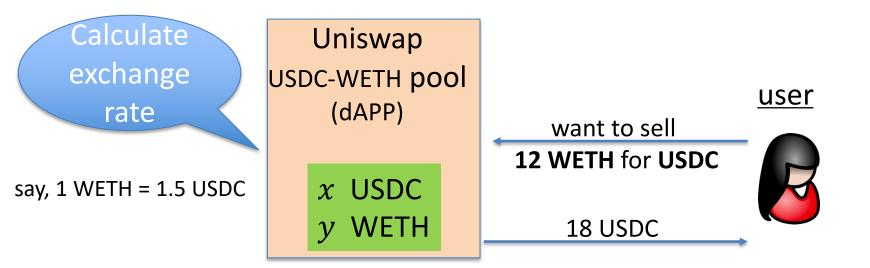
Over 90% of DeX volume on Ethereum

### **Automated Market Maker**



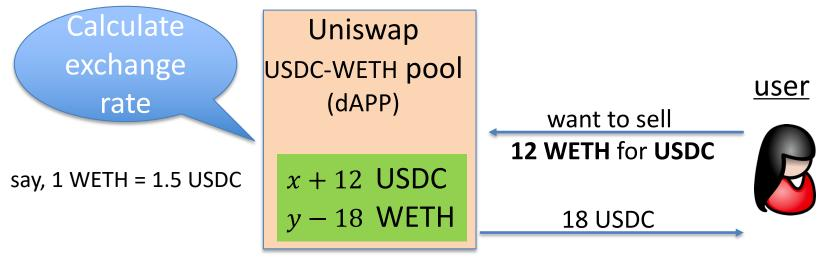
### **Automated Market Maker**

### **Goal**: People want to exchange **USDC** ⇔ **WETH**



### **Automated Market Maker**

### **Goal**: People want to exchange **USDC** ⇔ **WETH**



updated pool state

## How to determine exchange rate?

Pool has (x units of X) and (y units of Y)

#### **<u>Def:</u>** marginal price.

Suppose Alice sent dx (an infinitesimal) amount of X to pool; and the pool sent back dy amount of Y.

(dx, change in X is positive; dy, change in Y is negative)

Then the marginal price is defined as p = -dy/dx (>0)

The price of a small amount Y in units of X

# How to determine exchange rate?

A reasonable goal for the pool to maintain:

(value of X in pool) = (value of Y in pool)

Let's use the marginal price p to estimate value of assets in pool:

- (value of X in pool) in units of Y:  $p \cdot x$
- (value of Y in pool) in units of Y:

So, goal above requires:  $p \cdot x = y \implies p = y/x$ 

Plugging in the def for p gives:

$$-\frac{dy}{dx} = y/x$$

 $\mathcal{Y}$ 

## How to determine exchange rate?

The diff. eq.

$$-\frac{dy}{dx} = y/x$$

has a unique solution:

$$y = rac{k}{x}$$
, for a constant  $k \in \mathbb{R}$ 

indeed:  

$$\left(-\frac{dy}{dx} = \frac{k}{x^2} = \frac{1}{x} \cdot \frac{k}{x} = \frac{y}{x}\right)$$

or equivalently, the pool must maintain:

$$x \cdot y = k$$

... the famous constant product formula

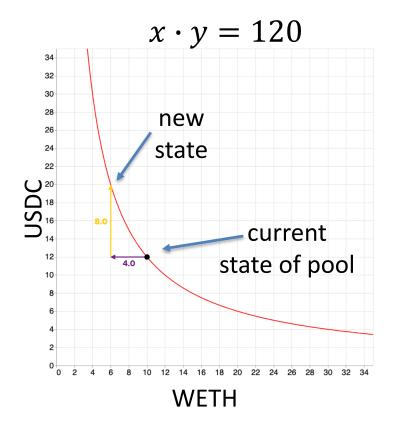
# So what does $x \cdot y = k$ mean ??

The constant product market maker:

• Say: 
$$x = 10$$
 WETH,  $y = 12$  USDC  
 $10 \times 12 = 120$ 

• Alice wants to buy 4 WETH from pool  $x \rightarrow x - 4 = 6$ 

To maintain x \* y = 120 Alice needs to send 8 USDC to pool  $y \rightarrow y + 8 = 20$ 



## More generally: Uniswap v2

 $x \cdot y = k$ ; Alice wants to buy  $\Delta x \in (0, x)$  from pool. How much  $\Delta y$  should she pay?

$$(x - \Delta x) \cdot (y + \Delta y) = k \quad \Rightarrow \quad \Delta y = \frac{y \cdot \Delta x}{x - \Delta x}$$

(solve for  $\Delta y$  and simplify)

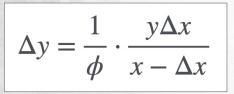
But liquidity providers (LP's) take a fee  $\phi \in [0,1]$  (say  $\phi$ =0.97) Alice pays  $\Delta y$ : pool gets  $\phi \Delta y$ , LP's get  $(1 - \phi)\Delta y$ SO:  $(x - \Delta x) \cdot (y + \phi \Delta y) = k \Rightarrow \Delta y = \frac{1}{\phi} \cdot \frac{y \cdot \Delta x}{x - \Delta x}$ 

## **Buy and sell equations**

Selling x for y 
$$(x \to x - \Delta x)$$
  
$$\Delta y = \frac{y\phi\Delta x}{x + \phi\Delta x}$$

// given an input amount of an asset and pair reserves, returns the maximum output amount of the other asset
function getAmountOut(uint amountIn, uint reserveIn, uint reserveOut) internal pure returns (uint amountOut) {
 require(amountIn > 0, 'UniswapV2Library: INSUFFICIENT\_INPUT\_AMOUNT');
 require(reserveIn > 0 && reserveOut > 0, 'UniswapV2Library: INSUFFICIENT\_LIQUIDITY');
 uint amountInWithFee = amountIn.mul(997);
 uint numerator = amountInWithFee.mul(reserveOut);
 uint denominator = reserveIn.mul(1000).add(amountInWithFee);
 amountOut = numerator / denominator;
}

Buying x for y 
$$(x \rightarrow x + \Delta x)$$



// 9	given an output amount of an asset and pair reserves, returns a required input amount of the other asset
	:tion getAmountIn(uint amountOut, uint reserveIn, uint reserveOut) internal pure returns (uint amountIn) {
	<pre>require(amountOut &gt; 0, 'UniswapV2Library: INSUFFICIENT_OUTPUT_AMOUNT');</pre>
	require(reserveIn > 0 && reserveOut > 0, 'UniswapV2Library: INSUFFICIENT_LIQUIDITY');
	uint numerator = reserveIn.mul(amountOut).mul(1000);
	uint denominator = reserveOut.sub(amountOut).mul(997);
	amountIn = (numerator / denominator).add(1);
}	

UniswapV2Library.sol

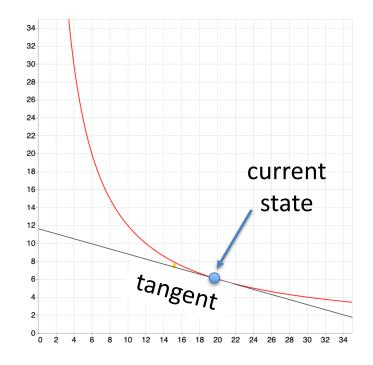
#### gas efficient calculations

## The marginal price as a tangent

$$x \cdot y = k \quad \Rightarrow \quad y = k/x$$

The marginal price: 
$$p = -\frac{dy}{dx} = \frac{y}{x}$$

 $\Rightarrow -p$  is the slope of the tangent at the current state



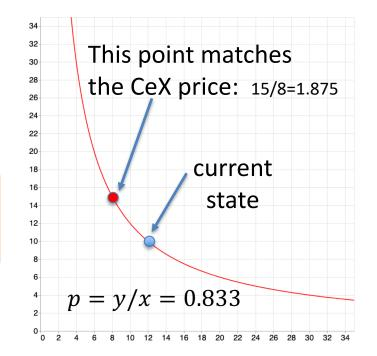
**Thm:** the marginal price y/x converges to the market exchange rate

Proof by example: say, 
$$x = 12$$
,  $y = 10$ 

$$\Rightarrow$$
 marginal price  $p = y/x = 0.833$ 

Suppose a CeX offers a different price  $p_{market} = 1.875$ 

 $\Rightarrow$  arbitrage opportunity!



#### **Thm:** the marginal price y/x converges to the market exchange rate

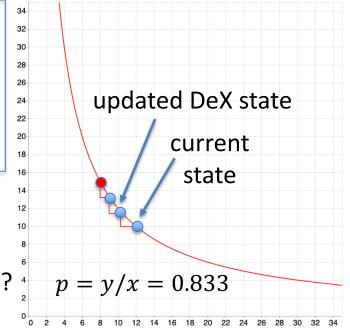
#### Arbitrageur will do:

- borrow 1 token of type Y from Compound
- send 1 Y to DeX, get 0.77 X tokens back
- send 0.77 X to CeX, get  $077 \times 1.875 = 1.44$  Y
- repay 1 Y to Compound, keep 0.44 Y !!

Iterate until DeX marginal price = CeX price

 $\Rightarrow$  Arb. is providing a service, and making a profit

Where did the 0.44 Y come from? Who lost money? Answer: LP's lost ... we will see why

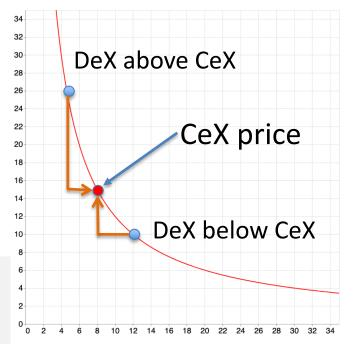


**Thm:** the marginal price y/x converges to the market exchange rate

To summarize:

- DeX state is below market rate
   ⇒ arbitrageurs will move DeX up
- DeX state is above market rate
   ⇒ arbitrageurs will move DeX down

DeX marginal price matches market price, without ever being told the market price !!



# **Problem 1: Slippage**

### Slippage:

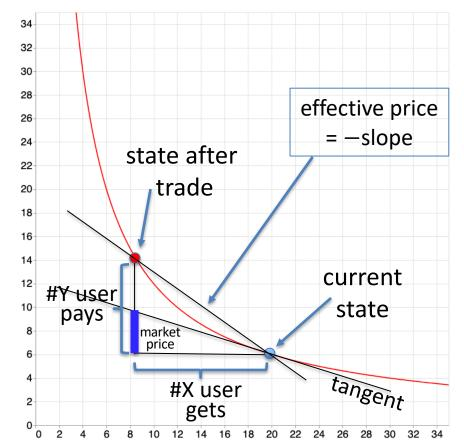
• the larger the trade, the worse the exchange rate is for the user

market price = -tangent slope

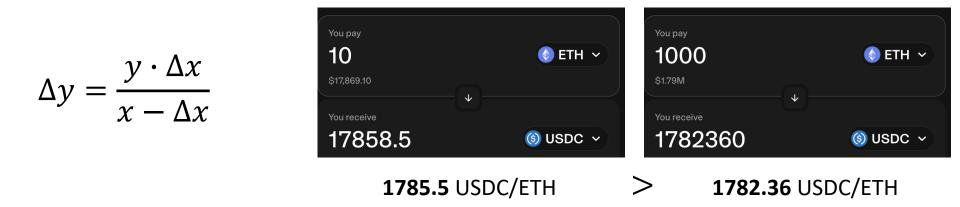
 $\Rightarrow$  #Y user should pay = blue line

... but user pays more

(uniswap bounds slippage at 0.5%)



# Slippage: an example



Note: if  $\Delta x = x$  (Alice wants to buy entire pool) then price is  $\infty$ 

 $\Rightarrow$  Pool will never run out of X or Y tokens.

https://app.uniswap.org/swap

# **Problem 2: the sandwich attack**

Consider the WETH-USDC pool:

- User Alice submits a Tx to sell  $\Delta x$  USDC to pool.
- Normally, she gets back  $\Delta y = y \Delta x / (x \Delta x)$  WETH

Sam monitors the mempool, and sees Alice's Tx. He immediately submits two of his own Tx:

- Tx1: Sam sells 5 USDC to pool, gets back s WETH (high tip)
- Tx2: Sam sells *s* WETH to pool, gets back *s*' USDC (low tip)

Sam's	A	lice's	Sam's	time
Tx1	S	andwiched Tx	Tx2	time

# **Problem 2: the sandwich attack**

Now, Alice gets back  $\Delta y' = \frac{(y-s)\Delta x}{(x+5)-\Delta x} < \Delta y$  WETH

 $\Rightarrow$  she gets a worse exchange rate because of Sam's Tx1

 $\Rightarrow$  For Sam, s' > 5 so he made (s' - 5) USDC off of Alice

This is a frontrunning attack:

- Also happens in regular financial markets (see <u>flash boys</u>).
- We will come back to this when we discuss MEV.

Sam's	Alice's	Sam's	time
Tx1	sandwiched Tx	Tx2	unic

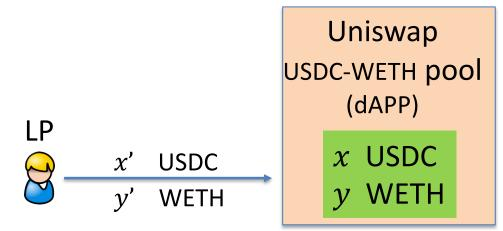
# Incentives for liquidity providers

## **Recall: liquidity providers (LP's)**

When LP contributes to pool: y'/x' = y/x

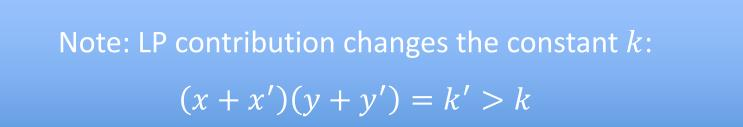
 $\Rightarrow$  does not change marginal price of pool, namely  $\frac{y+y'}{x+x'} = \frac{y}{x}$ 

$$\Rightarrow$$
 LP "owns"  $\frac{x'}{x+x'}$  of the pool



## **Recall: liquidity providers (LP's)**

When LP contributes to pool: y'/x' = y/x



IΡ

USDC

WETH

 $\nu'$ 

x USDC y WETH

(dapp)

000

## LP withdrawal


(x, y) is the current state of the pool. LP owns a  $\beta$  fraction of pool.

When LP withdraws from pool they get:

• (x'', y'') of (USDC,WETH) where y''/x'' = y/x and  $x''/x = \beta$ .

ΙΡ

• LP also receives a  $\beta$  fraction of the collected fees



## Should LP's contribute to pool?

Suppose LP has (x', y') of (USDC,WETH).

- Should LP contribute them to USDC-WETH pool?
- Or is there a more profitable strategy for the LP?

#### AMM strategy:

contribute (x', y') to USDC-WETH pool at time  $t_0$ , withdraw (x'', y'') from pool at time  $t_1 > t_0$ .

### Loss vs. Hold (divergence loss)

**HOLD Strategy**: LP holds (x', y') of (USDC,WETH) between time  $t_0$  and  $t_1$ .

Let P(t) be the market price of WETH/USDC at time t.

Fact: if  $P(t_0) = P(t_1)$  then at time  $t_1$ , LP's portfolio value is: HOLD strategy:  $P(t_1) \cdot x' + y'$  WETH. AMM strategy:  $P(t_1) \cdot x' + y' + fees$  WETH.

Fact: Let  $\Delta = P(t_1)/P(t_0)$ . At time  $t_1$ , LP's portfolio value: HOLD strategy:  $P(t_1) \cdot x' + y'$  WETH. AMM strategy:  $[P(t_1) \cdot x' + y'] \cdot M(\Delta - 1) + fees$  WETH, where M(0) = 0 and M(x) increases with |x|.

### Loss vs. Hold (divergence loss)

**HOLD Strategy**: LP holds (x', y') of (USDC,WETH) between time  $t_0$  and  $t_1$ .

(1) Loss-vs-Hold increases as  $\Delta = P(t_1)/P(t_0)$  deviates from 1.

 $\Rightarrow$  the greater the change in price, the greater the LP's losses

(1) AMM vs. HOLD strategy makes sense only if fees > Loss-vs-Hold.
 ⇒ determines the pool's fee needed to attract liquidity

(3) Who gets the LP's losses? Arbitrageurs

# Loss vs. Rebalancing (LVR)

#### **<u>Rebalancing Strategy</u>**:

- LP maintains its portfolio outside of the DeX
- LP does the same rebalancing on its portfolio as the DeX, but it does so by trading with a CeX.

A strategy that more accurately predicts LP's losses when providing liquidity to DeX

⇒ more accurately determines the fee needed to attract liquidity

https://arxiv.org/pdf/2208.06046.pdf

## **Other functions**

### **Constant Function Market Maker (CFMM)**

Pool maintains f(x, y) = k for some function  $f(\cdot, \cdot)$ 

Examples:

 $\operatorname{val}(X) = \operatorname{val}(Y)$ 

- constant product:  $f(x, y) = x \cdot y$
- constant weighted product:  $f(x, y) = x^{w_x} \cdot y^{w_y}$ 
  - Maintains an imbalanced portfolio  $val(X)/val(Y) = w_x/w_y$
- **constant sum**:  $f(x, y) = w \cdot x + y$  for some constant w.
  - marginal price is always -dy/dx = w (never changes)
  - used when X-to-Y exchange rate does not change

## Uniswap v3: concentrated liquidity

In v2, LP's liquidity is used on the entire price range.

- In v3, LP can specify a price range where their liquidity will be used
- ⇒ protects LP from price swings. Results in a deeper pool when price is in the allowed range.





### Uniswap v4: hooks

Enables pool creator to specify hooks at pool creation time:

 code that executes at certain points during trade: e.g., BeforeSwap, AfterSwap hooks

Hooks enable: (more examples <u>here</u>)

- Dynamic trade fee ( $\phi$ ) based on state of the pool
- Limit orders (e.g., acceptable price for the next 24 hours)
- More sophisticated pricing strategies (e.g., average over last hour)

https://blog.uniswap.org/uniswap-v4

### Summary: AMMs

• AMM is implemented as a simple smart contract (proj #4)

• Automatic price discovery (no off-chain oracles)

• No dependence on a central point of control

• Fully composable with other dAPPs

### END OF LECTURE

### Next lecture: MEV